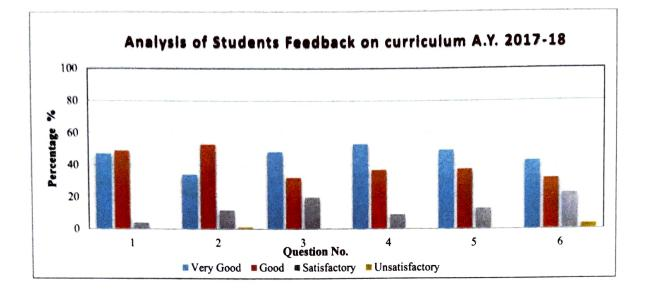


Report of Feedback Analysis on Syllabus for A.Y. 2017-2018

Students Feedback:

The feedback is collected from the students regarding syllabus prescribed by SPPU, Pune. The analysis has been done on the basis of the responses received from students. Total 255 students have given feedback. The details are as follows:

		Student response						
Sr.	Curriculum Evaluation		Very	Good	Satisfactory	Unsatisfac		
No.	Parameters		Good	В	С	tory		
			A			D		
1	Depth of the course content including project work	No. of Student	120	125	10	00		
		Percentage	47.05	49.01	3.92	00.00		
2	Extend of coverage of course	No. of Student	87	135	30	03		
		Percentage	34.11	52.94	11.76	1.17		
3	Applicability relevance to real life situation	No. of Student	123	82	50	00		
		Percentage	48.23	32.15	19.60	00.00		
	Learning value (In terms of knowledge, concepts, manual skills, analytical abilities and broadening, perspectives)	No. of Student	135	94	23	01		
4		Percentage	52.94	36.86	9.01	0.39		
	Clarity and relevance of textual reading materials	No. of Student	126	96	33	00		
5		Percentage	49.41	37.64	12.94	00.00		
	Relevance of additional source materials (Library)	No. of Student	109	81	57	08		
6	materials (Elorary)	Percentage	42.74	31.76	22.35	3.13		
	Overall Rating		45.75	40.06	13.26	00.78		



On an average 45.75% students said very Good, 40.06% said Good, 13.26% in opinion of Satisfactory, 00.78% Unsatisfactory with the syllabus of the various programmes designed by the Savitribai Phule Pune University, Pune.



PRINCIPAL K.K.Wagh Arts, Com.Sci.& Comp. Science College, CHANDORI, Tal.Niphad, Dist.Nashik-422 201



Teachers Feedback:

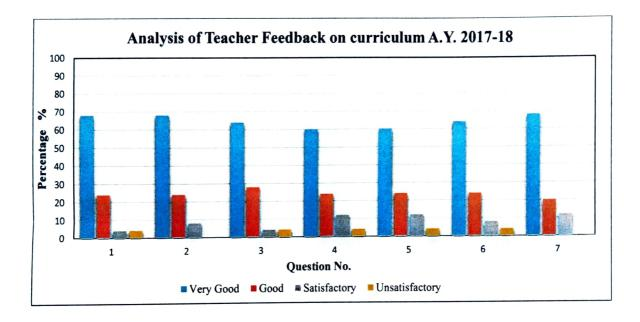
The college is affiliated to the Savitribai Phule Pune University, Pune and follows the curriculum prescribed by the university. Feedback on curriculum is taken by the respective subject teachers regarding suggestions on improvement of the syllabus. We have received **25** teachers feedback on the curriculum and analyzed as below:

Sr. No.	Parameters		Very Good	Good	Satisfactory	Unsatisfactory	Tota
1	The syllabus reflects current content?	No. of Teacher	17	6	1	1	25
		Percentage	68.00	24.00	4.00	4.00	100
2	Depth of syllabus	No. of Teacher	17	6	2	0	25
		Percentage	68.00	24.00	8.00	0.00	100
3	Current syllabus/Course content creating interest in	No. of Teacher	16	7	1	1	25
	the subject	Percentage	64.00	28.00	4.00	4.00	100
4	Does course content fulfil the need of students	No. of Teacher	15	6	3	1	25
		Percentage	60.00	24.00	12.00	4.00	100
	Reflection of syllabus as balance between theory &	No. of Teacher	15	6	3	1	25
5	practical	Percentage	60.00	24.00	12.00	4.00	100
	Efficiency of syllabus to bridge gap between industry	No. of Teacher	16	6	2	1	25
6	standards/ Current global sceneries & academics.	Percentage	64.00	24.00	8.00	4.00	100
7	Timely possible coverage of	No. of Teacher	17	5	3	0	25

syllabus in the mentioned number of hours.	Percentage	68.00	20.00	12.00	0.00	100
Overall Rating		64.57	24.00	8.57	2.86	

Overall Rating:

Very Good:	64.27 %
Good:	24.00%
Satisfactory:	8.57%
Unsatisfactor	y:2.86%





1.1

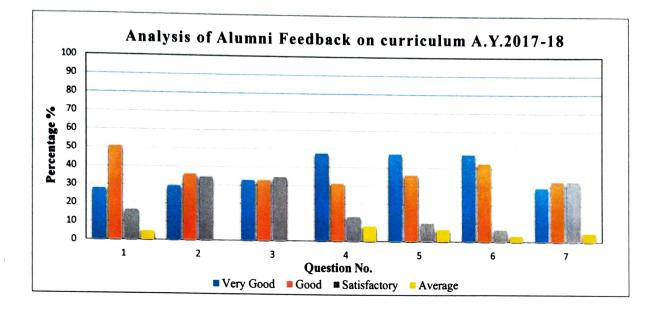
PRINCIPAL PRINCIPAL Kewagh Arts, Com.Sci.& Comp. Science College, CHANDORI, Tal.Niphad, Dist.Nashik-422 201



Alumni Feedback:

Our alumni are valuable for us. They provide us the inputs regarding improvement in facilities and employability of our students. We appeal our alumni to provide there sincere feedback on curriculum. We have received total **61** alumni feedback on syllabus designed by Savitribai Phule Pune University Pune. The following analysis has been done on the basis of their comments:

	Analysis of Alumni Feedback on curriculum A.Y2017-18									
Sr. No.	Parameters		Very Good	Good	Satisfactory	Average				
1	Course Content interesting	No. of Student	17	31	10	03				
I		Percentage	27.86	50.81	16.39	4.92				
2	Course Curriculum Fulfilling your expectation	No. of Student	18	22	21	0				
2		Percentage	29.51	36.07	34.43	0.00				
3	Is curriculum suitable for employability in the present scenario	No. of Student	20	20	21	0				
5		Percentage	32.79	32.79	34.43	0.00				
4	Is curriculum design value based	No. of Student	29	19	08	05				
4		Percentage	47.54	31.14	13.11	8.20				
5	Does the curriculum develop the global competence of students	No. of Student	29	22	06	04				
5		Percentage	47.54	36.07	9.84	6.56				
6	Is curriculum design suitable for meeting the overall development of students?	No. of Student	29	26	04	02				
0		Percentage	47.54	42.62	6.56	3.28				
7	Course curriculum intellectually suitable you	No. of Student	18	20	20	03				
/		Percentage	29.50	32.78	32.79	4.92				
	Overall Rating	L	37.47	37.47	21.08	3.98				



On an average 37.47% alumni said very Good, 37.47% said Good, 21.08% in opinion of Satisfactory and 3.98% said Average with the current syllabus of the various programs designed by the Savitribai Phule Pune University, Pune.



PRIN IPAL K.K.Wagh Arts, Com.Sci.& Comp. Science College, CHANDORI, Tal.Niphad, Dist.Nashik-422 201



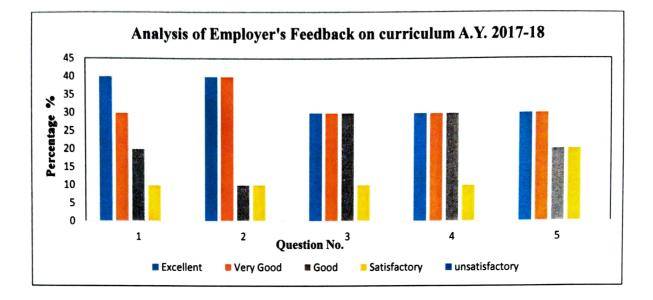
Employer's Feedback Analysis A.Y.2017-18

Employer's Feedback:

Analysis of Employer's Feedback on curriculum A.Y. 2017-							
Sr. No	Parameters		Excellent	Very Good	Good	Satisfactory	Unsatisfact ory
1	Curriculum relevant for employability	No. of Employer	4	3	2	1	0
1		Percentage	40.00	30.00	20.00	10.00	0.00
2	Curriculum effective in developing innovative thinking	No. of Employer	4	4	1	1	0
_		Percentage	40.00	40.00	10.00	10.00	0.00
3	Syllabus effective in developing skill oriented human resources	No. of Employer	3	3	3	1	0
		Percentage	30.00	30.00	30.00	10.00	0.00
4	Current syllabus is need based	No. of Employer	3	3	3	1	0
		Percentage	30.00	30.00	30.00	10.00	0.00
5	Effectiveness of curriculum for development of entrepreneurship	No. of Employer	3	3	2	2	0
-		Percentage	30.00	30.00	20.00	20.00	0.00
	Overall Rating		34.00	32.00	22.00	12.00	0.00

Overall Rating:

Exellent – 34.00 Very Good – 32.00 Good - 22.00 Satisfactory - 12.00 Unsatisfactory - 0.00





<u>Ce</u>

PRINCIPAL K.K.Wagh Arts, Com.Sci.& Comp. Science College, CHANDORI, Tal.Niphad, Dist.Nashik-422 201